

# LED EXPLOSION PROOF LIGHTING

Paint Spray Booths • Marine/Outdoor • Chemical Plants • Drill Rigs • Refineries • Coal Storage

The LE551 Series is designed for environments having explosive atmosphere's including locations containing deposits of readily combustible paint residues. The LE551 comes in a variety of lumen options and is available as a 2 ft., 2 row or a 4 ft., 2, 3 or 4 row fixture. The fixture comes standard with 5 hub entries at each end to provide flexibility in wiring and mounting along with directional lighting.







1 SERIES	2 SOURCE	3 VOLTAGE	4 CCT	5 OPTIC	6 SHROUD	7 FINISH	8 OPTIONS
LE551	L1: 24W (2 Ft. 2 Row) L2: 34W (2 Ft. 2 Row) L3: 43W (4 Ft. 2 Row) L4: 64W (4 Ft. 2 Row) L5: 68W (4 Ft. 3 Row) L6: 86W (4 Ft. 3 Row) L7: 87W (4 Ft. 4 Row) L8: 128W (4 Ft. 4 Row)	V1: 120-277VAC (50/60 Hz) V2: 277-480VAC (50/60 Hz)	<b>4:</b> 4,000K <b>5:</b> 5,000K	BLANK: None D: Diffused Acrylic	V: Vented E: Enclosed	Standard product will be Black with red accent.	P: Polycarbonate Shield * WG: Stainless Steel Guard EM: Battery/Driver Backup (90min.) UL924 (L3 & L4 only) (V1: 120-277 Only) D1: Dimming (0-10V) D2: Dimming (DALI) * Not available with (V) Vented Shroud.

### **CERTIFICATIONS**

UL844 / CSA-C22.2 No.137 (Hazardous)

CI D1, Grps C,D CI D2, Grps A,B,C,D

CII D1, Grps E,F,G

CII D2, Grps E,F,G

CIII

Simultaneous Presence (CI & CII)

Zone 1, Grp IIA and IIB Paint Spray Listed

T-Codes: CID1=T6 / CID2=T6 / All Others=T4

UL1598 / CSA-C22.2 No.250 (Wet/Damp)

UL1598A (Marine Outside)

UL924 (Battery Backup)-optional

DLC (inquire for specific part numbers)

Lumen Maintenance (L70) >55,000 hrs. (reported)

CRI >90

-20°C to 40°C Ambient

### CONSTRUCTION

Copper-free cast aluminum housings Borosilicate glass tubes Powder coat black (standard)

1/2" NPT Hubs

Weights: Configuration specific, see back for details

### **ELECTRICAL**

120-277 / 277-480VAC

10Kv surge protector built in - Standard

6in. 3-wire pigtail

#### **FEATURES**

Robust design Multiple mounting angles Dimming options

Emergency option (Battery backup)

5 Year Warranty

### **PERFORMANCE**

		Input Current (A)				Lumen Output* (Lm)	
Source	Length / Rows	Voltage (VAC) 120-277	Voltage (VAC) 277-480	Wattage (W)	ССТ	Clear <sup>†</sup>	Diffused <sup>†</sup>
L1	2 Ft 2 Row	.2009	.0905	24		2770	2470
L2	2 Ft 2 ROW	.2812	.1207	34		3920	3500
L3	4.54 . 2.Da	.3616	.1609	43	4,000K	5670	5070
L4	4 Ft 2 Row	.5323	.2313	64		8020	7160
L5	4 Ft 3 Row	.5725	.2514	68	& 5,000K	9400	8390
L6	4 Ft 3 ROW	.6729	.2917	80		11060	9870
L7	4 Ft 4 Row	.7331	.3118	87		11350	10130
L8	4 Ft 4 ROW	1.0746	.4627	128		16050	14330
						* Nominal	values both CCTs

Operating Temperature Codes (40° C Ambient)						
CI D1	CI D2	C2 D1	CII D2	CIII	CI & CII Simultaneous Presence	
T6=85°C	T6=85°C	T4=135°C	T4=135°C	T4=135°C	T4=135°C	

# LE551

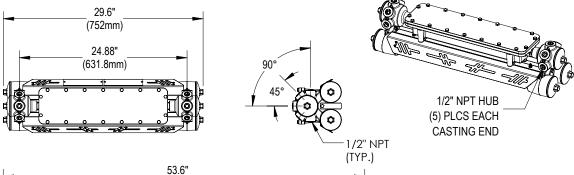
# LED EXPLOSION PROOF LIGHTING



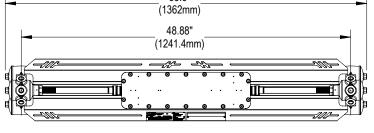
Paint Spray Booths • Marine/Outdoor • Chemical Plants • Drill Rigs • Refineries • Coal Storage

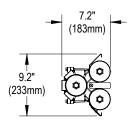
# **DIMENSIONS**

2 Ft. 2 Row Weight: 28 lbs.

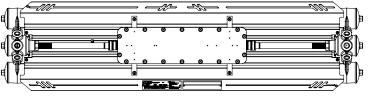


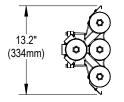
4 Ft. 2 Row Weight: 40 lbs.



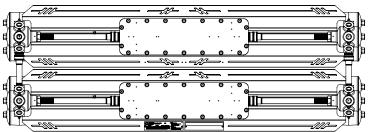


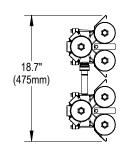
4 Ft. 3 Row Weight: 45 lbs.





4 Ft. 4 Row Weight: 80 lbs.





# ACCESSORIES (CAN BE ORDERED SEPARATELY)

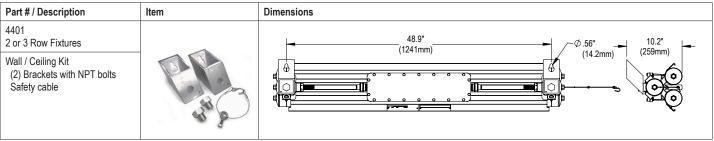
Accessories	Part Number	Description
WG: Stainless Steel Guards *	4466	2 Ft. 2 Row
WG. Stainless Steel Guards	4211	4 Ft. 2 Row
* not for use in paint spray applications	4557	4 Ft. 3 Row
* not available with Vented (V) option	4211 (2) required	4 Ft. 4 Row
P: Polycarbonate Shields *	4464	2 Ft. 2 Row
(+/- 1/16" thickness)	4209	4 Ft. 2 Row
*	4497	4 Ft. 3 Row
* not available with Vented (V) option	4209 (2) required	4 Ft. 4 Row



# LED EXPLOSION PROOF LIGHTING

Paint Spray Booths • Marine/Outdoor • Chemical Plants • Drill Rigs • Refineries • Coal Storage

# MOUNTING OPTIONS (ORDERED SEPARATELY, FIELD INSTALLED \*)



Part # / Description	Item	Dimensions
4400 4 Row Fixtures (Factory Installed)	* Factory Installed	39.8" 9.0" (229mm) (229mm)
Wall / Ceiling Kit (2) Surface Mount Brackets factory installed		6.50° (165.1mm)

Part # / Description	Item	Dimensions
4405 2 or 3 Row Fixtures	33	44.7"
Drop Mount Kit (2) Brackets (4) NPT Bolts (1) Safety Cable/Chain (4) Shims		Ø.50" (12.7mm)

Part # / Description	Item	Dimensions
4403 4 Row Fixtures		44.3" 9.2" (234mm)
Drop Mount Kit (2) Brackets (4) NPT Bolts (1) Safety Cable/Chain (4) Shims		7.0° (177.8mm) (177.8mm) (177.8mm) (177.8mm) (177.8mm) (177.8mm) (177.8mm)